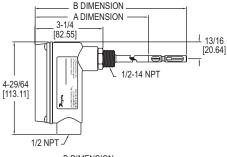
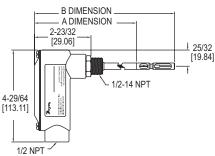


# AIR VELOCITY TRANSMITTER

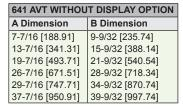
High Accuracy, Field Selectable Ranges







641 AVT WITH DISPLAY OPTION		
A Dimension	B Dimension	
7-63/64 [202.80]	9-13/16 [249.24]	
13-63/64 [355.20]	15-13/16 [401.64]	
19-63/64 [507.60]	21-13/16 [554.04]	
26-63/64 [685.40]	28-13/16 [731.84]	
32-63/64 [837.80]	34-13/16 [884.24]	
37-63/64 [964.80]	39-13/16 [1011.24]	





The SERIES 641 Air Velocity Transmitter is the ideal instrument for monitoring air flow. This transmitter uses a heated mass flow sensor which allows for precise velocity measurements at various flow rates and temperatures. The 641's 16 field-selectable ranges provides it the versatility to be selected for several air flow applications. The optional LED produces a complete, low-cost solution for local indication of air flow.

# **FEATURES/BENEFITS**

- Ranges from 250 FPM (1.25 MPS) to 15,000 FPM (75 MPS)
- · Optional bright LED display
- · Easy push button set-up
- · Compact housing
- · 4 to 20 mA output
- · Digital filter for signal damping

# **APPLICATIONS**

- · Exhaust stack flow monitoring
- · Air control in drying processes
- · HVAC air velocity measurements
- · Fan supply and exhaust tracking
- · Clean room ventilation monitoring

MODEL CHART		
Model	Probe Length*	
641-6	6" (152.4 mm)	
641-6-LED	6" (152.4 mm)	
641-12	12" (304.8 mm)	
641-12-LED	12" (304.8 mm)	
641-18	18" (457.2 mm)	
641-18-LED	18" (457.2 mm)	
641-24	24" (609.6 mm)	
641-24-LED	24" (609.6 mm)	
*Other probe lengths		
available contact factory.		

PTIONS	
To order add suffix:	Description
-NIST	NIST traceable calibration certificate
Example: 641-6-NIST	

#### **SPECIFICATIONS**

Service: Clean air and compatible, non-combustible gases.

Accuracy: 3% FS process gas: 32 to 122°F (0 to 50°C); 4% FS process gas: -40 to

32°F & 122 to 212°F (-40 to 0°C & 50 to 100°C).

Response Time: Flow: 1.5 s to 95% of final value (output filter set to minimum). Temperature Limits: Process: -40 to 212°F (-40 to 100°C); Ambient: 32 to 140°F

(0 to 60°C).

Pressure Limit: 100 psi (6.89 bar) maximum.

Humidity Limit: Non-condensing.

Power Requirements: 12 to 35 VDC, 10 to 16 VAC. 1.5 A rating required on supply

due to initial power surge drawn by transmitter.

Output Signal: 4 to 20 mA, isolated 24 V source, 3 or 4-wire connection.

Output Filter: Selectable 0.5 -15 (s). Loop Resistance:  $600 \Omega$  max. Current Consumption: 300 mA max. Electrical Connections: Screw terminal. Process Connections: 1/2" male NPT.

Enclosure Rating: Designed to meet NEMA 4X (IP66) for non LED models only. Mounting Orientation: Unit not position sensitive. Probe must be aligned with

airflow.

Weight: 12.6 oz (357.2 g). Agency Approval: CE.

# OPTIONAL DISPLAY VERSION: Display: 4-1/2 digit 1/2" red LED.

Resolution: 1 FPM, 0.01 MPS (10 FPM @ 10,000 and 15,000 FPM ranges).

Weight: 13.3 oz (377 g).

ACCESS	ACCESSORIES		
Model	Description		
A-156	Universal mounting plate 1/2" female NPT		
A-158	Split flange mounting kit		
A-159	Duct mounting gland		
641-LED	Field-upgradeable LED		